

# N WC A -1 2-1 WR-12 to 1.0mm

## Waveguide to Coax Adapters

Features: \* Low VSWR

- Applications: \* Wireless \* Transmitter
  - \* Laboratory Test

\* Radar

#### Electrical

Frequency:60~90GHzVSWR:1.35 max.Insertion Loss:1.1dB max.Impedance:50Ω

#### Mechanical

RF Connectors:	1.0mm
Interface:	WR-12
Flange:	UG-387/U
Material:	Gold plated brass
Outer Conductor:	Passivated stainless steel
Dielectric:	PE
Inner Conductor:	Gold plated beryllium copper

### Environmental

Temperature: -55~+60°C

# How To Order

NWCA-12-X-Y

X: Connector type. Y: End launch: E, Right angle: R.

Connector naming rules:

1F - 1.0mm Female (Outline A)

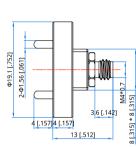
1 - 1.0mm Male (Outline B)

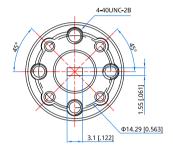
### Examples:

To order a waveguide to coax adapter, WR-12 to 1.0mm female, end launch, specify NWCA-12-1F-E.

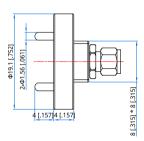
Customization is available upon request.

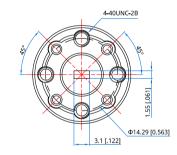












Outline B

Unit: mm [in] Tolerance: ±0.2mm [±0.008in]